

Methacton School District (PA)

Grades 6-12 Fall 2022





Summary

Topic Description	Results
Safety	72 %
	▼ 7 since last survey
School Belonging	039/
	92%
	▲ 1 since last survey
School Climate	000/
Perceptions of the overall social and learning climate of the school.	88%
	▼3
	since last survey
School Engagement	OE0/
How attentive and invested students are in school.	85%
	▼ 1 since last survey
Value of School	
	99%
	O since last survey

1,600 responses

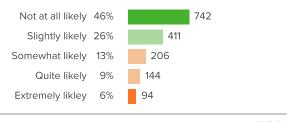


Safety



How did people respond?

 $\ensuremath{\mathbb{Q}}.1\!:$ How likely is it that someone from your school will bully you online?



▼ 7 from last survey

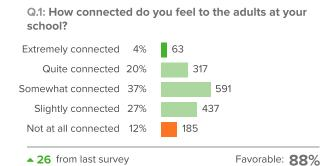
Favorable: 72%

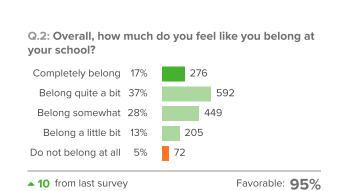


School Belonging



How did people respond?



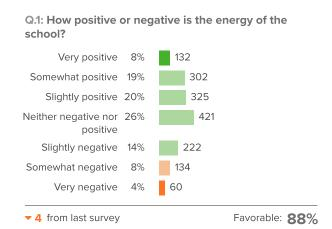


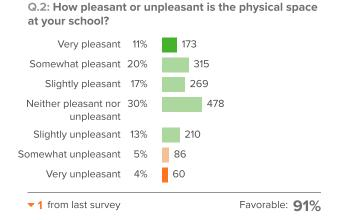


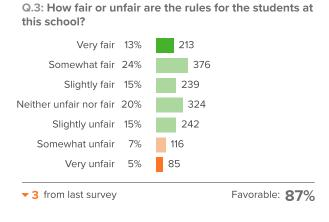
School Climate

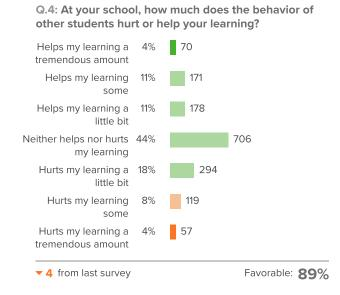


How did people respond?



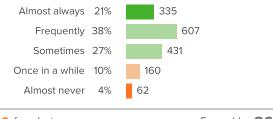








Q.5: How often do your teachers seem excited to be teaching your classes?





School Engagement



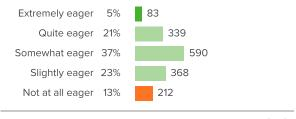
How did people respond?

Q.1: How excited are you about going to your classes? 3% Extremely excited Quite excited 15% Somewhat excited 37% 599 Slightly excited 28% 443 Not at all excited 17%

2 from last survey

Favorable: 83%

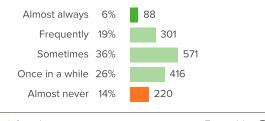
Q.2: In your classes, how eager are you to participate?



▲ 1 from last survey

Favorable: 87%

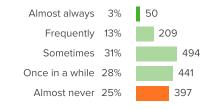
Q.3: How often do you get so focused on activities in your classes that you lose track of time?



1 from last survey

Favorable: 86%

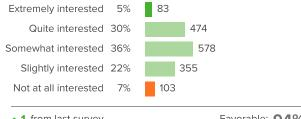
Q.4: When you are not in school, how often do you talk about ideas from your classes?



▼ 2 from last survey

Favorable: 75%

Q.5: Overall, how interested are you in your classes?



▲ 1 from last survey

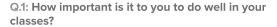
Favorable: 94%

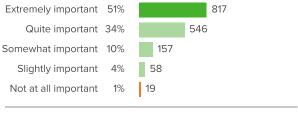


Value of School



How did people respond?





▲ 2 from last survey Favorable: 99%